

WASHROOM Regal RANGE

datim.co.uk/ironmongery





Welcome to our new washroom brochure. DATIM have supplied washroom products since 1998 to many global hospitality and care sector clients. And have become a trusted supplier to the likes of Starbucks, Hilton hotels and Barchester care homes. This range we have pulled together is our top selling products and key specification items. We hope this helps you simplify the specification on your projects.

Stocking over 1.5M worth of door hardware and washroom product, we can certainly be your trusted supplier on national roll out schemes. Offering you an outstanding service.

.....

Contents

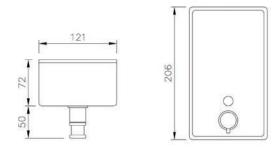
Soap Dispensers	4	Disabled Toilet Door Handles	10
Toilet Roll Holder	6	Grab/Support Rails	11
Paper Towel Dispenser	8	Wastebins	12
Baby Changing Unit	9	Hooks	15

1200ml Vertical Soap Dispenser



FEATURES

- Manufactured from cast 304 grade stainless steel
- 1200ml capacity bulk fill
- Lockable
- Suitable for standard liquid hand soap only
- Doc M Compliant
- Satin stainless steel finish



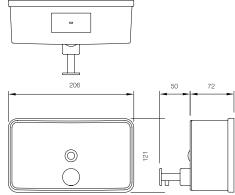
Code	Description	Finish
5975V.SSS	1200ml Vertical Soap Dispenser	Satin Stainless Steel (SSS)
5975V.PSS	1200ml Vertical Soap Dispenser	Polished Stainless Steel (PSS)

1200ml Horizontal Soap Dispenser




FEATURES

- Manufactured from cast 304 grade stainless steel
- 1200ml capacity bulk fill
- Lockable
- Suitable for standard liquid hand soap only
- Doc M Compliant
- Satin stainless steel finish



Code	Description	Finish
5976H.SSS	1200ml Horizontal Soap Dispenser	Satin Stainless Steel (SSS)
5976H.PSS	1200ml Horizontal Soap Dispenser	Polished Stainless Steel (PSS)

1000ml Manual Soap Dispenser



500ml Counter Top Soap Dispenser

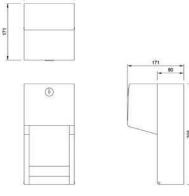
		washroom • Robust chrome p • Polished chrome • Lockable • Hole Ø in counte • Convenient cour	e finish r: 25mm Iter top filling Ite with 1,000ml bottle pump It suitable for use system Iiquid Hand Soap al Soap
Code	Description		Finish
5978.100.PSS	500ml Counter Top Soap Di	spenser 100mm	Polished Stainless Steel (PSS)
5978.125.PSS	500ml Counter Top Soap Di	spenser 125mm	Polished Stainless Steel (PSS)
5978.150.PSS	500ml Counter Top Soap Di	spenser 150mm	Polished Stainless Steel (PSS)

Surface Double Toilet Roll Holder



FEATURES

- Quality 304 grade stainless steel construction
- Satin or polished finish
- Lockable
- Dispenses two x toilet rolls up to 135mm diameter
- Reserve roll drops in place automatically



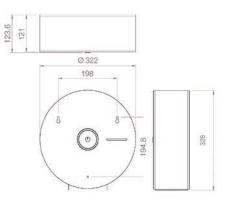
Code	Description	Finish
5960.SSS	Surface Double Toilet Roll Holder	Satin Stainless Steel (SSS)
5960.PSS	Surface Double Toilet Roll Holder	Polished Stainless Steel (PSS)

Maxi Jumbo Toilet Roll Holder



FEATURES

- Quality 304 grade stainless steel construction
- Lockable
- Core size diameter: 2 1/4"
- Dispenses 400m jumbo toilet rolls



Code	
5964.SSS	
5964.PSS	

Description

Maxi Jumbo Toilet Roll Holder Maxi Jumbo Toilet Roll Holder

Finish Satin Stainless Steel (SSS)

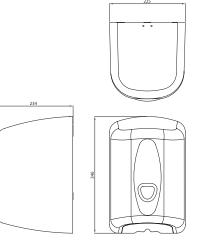
Polished Stainless Steel (PSS)

320mm Centre Feed Paper Roll Dispenser



FEATURES

- Lockable Dispenser
- Maximum roll size 230mm high and 220mm diameter
- Suitable for most industrial areas, garages, service stations, schools, kitchens etc.



	Description	Finish
Н	320mm Centre Feed Paper Roll Dispenser	White

320mm Centre Feed Paper Roll Dispenser




Code	
5986.CF.S	SS
5986.CF.P	SS

Code 5986.CF.WH

FEATURES

- Manufactured from 304 grade stainless steel
- Can be filled with centrefeed paper rolls only
- Lockable





Description

320mm Centre Feed Paper Roll Dispenser 320mm Centre Feed Paper Roll Dispenser

Finish Satin Stainless Steel (SSS)

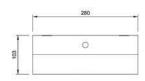
Polished Stainless Steel (PSS)

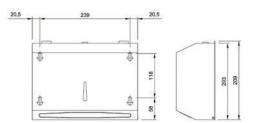
250cc C-Fold Paper Towel Dispenser



FEATURES

- Lockable paper towel dispenser
- High quality 304 grade satin stainless steel
- Ideal for smaller washrooms
- Holds 250 C-fold or multi-fold towels





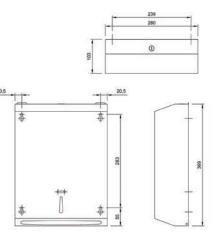
Code	Description	Finish
5983.250.SSS	250cc C-Fold Paper Towel Dispenser	Satin Stainless Steel (SSS)
5983.250.PSS	250cc C-Fold Paper Towel Dispenser	Polished Stainless Steel (PSS)

450cc C-Fold Paper Towel Dispenser



FEATURES

- Manufactured from 304 grade stainless steel
- Can be filled with folded paper towels only
- Lockable
- Doc M compliant



Code

5984.450.SSS

5984.450.PSS

Description

450cc C-Fold Paper Towel Dispenser

450cc C-Fold Paper Towel Dispenser

Finish

Satin Stainless Steel (SSS)

Polished Stainless Steel (PSS)

Vertical Baby Changing Unit



FEATURES

- Designed for age up to 3.5 years and weight less than 22.7kg (50lb)
- Pneumatic gas shock mechanism to ensure smooth and safe opening and closing
- With integrated liner dispenser
- The unit meets all of the standards of EN 12221:2008+A1:2013 (minus clause 4.1)
- Doc M Compliant
- EZ MountTM Backer plate is an optional extra
- Spare straps available (XS00005894)



Code	
5996.WH	

Description
Vertical Baby Changing Unit

Finish
White

Horizontal Baby Changing Unit



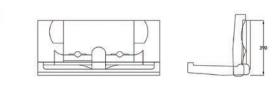
FEATURES

- Designed for age up to 3.5 years and weight less than 22.7kg (50lb)
- Pneumatic gas shock mechanism to ensure smooth and safe opening and closing
- With integrated liner dispenser
- The unit meets all of the standards of EN 12221:2008+A1:2013 (minus clause 4.1)
- Doc M Compliant

SIDE ELEVATION

- \cdot EZ MountTM Backer plate is an optional extra
- Spare straps available (XS00005894)
- 95mm projection from the wall when closed

	 	-
F		 ٦
		446
1		



Code

5995.WH

Description

Horizontal Baby Changing Unit

Finish White

Disabled Toilet Radar Lift-to-Lock Set - Fully Reversible



FEATURES

The Disbaled lockset has many unique design features to offer ease of installation and user friendly functionality. The lock body incorporates a simplified internal mechanism to ensure a smooth and light pressure operation by any existing National Key Scheme (NKS) key. In addition the key can be turned in either direction to withdraw the latch providing added assistance to less dexterous users.

- Stainless steel construction.
- 19mm return to door safety lever handle.
- · Universal fit No handing requirements.
- Bolt through fixings with anti tamper external heads.
- External status indicator and emergency release.

Code	Description	Finish
5956.SSS	Disabled Toilet Radar Lift-to-Lock Set - Fully Reversible	Satin Stainless Steel (SSS)

Reversible Disabled Toilet Facility Set



Reversible Disabled Toilet Facility Set

Satin Stainless Steel (SSS)

5953.SSS

Grab Rail



FEATURES

- Non-corrosive stainless steel construction
- Concealed fixings
- Complies with Part M of the Building Regulations
- $\boldsymbol{\cdot}$ Suitable for wet areas
- Doc M Compliant
- Max rated load 200kg
- Concealed fixings






450MM GRAB RAIL

Code	Description	Finish
5951.450.SSS	32 x 450mm Grab Rail	Satin Stainless Steel (SSS)
5951.450.PSS	32 x 450mm Grab Rail	Polished Stainless Steel (PSS)
5951.450.WH	32 x 450mm Grab Rail	White (WH)
Other colours av	vailable on request.	

6000MM GRAB RAIL

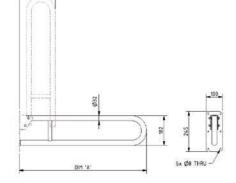
Grab Rail Satin Stainless Steel (SSS)
Grab Rail Polished Stainless Steel (PSS)
Grab Rail White (WH)

800mm Hinged Support Rail



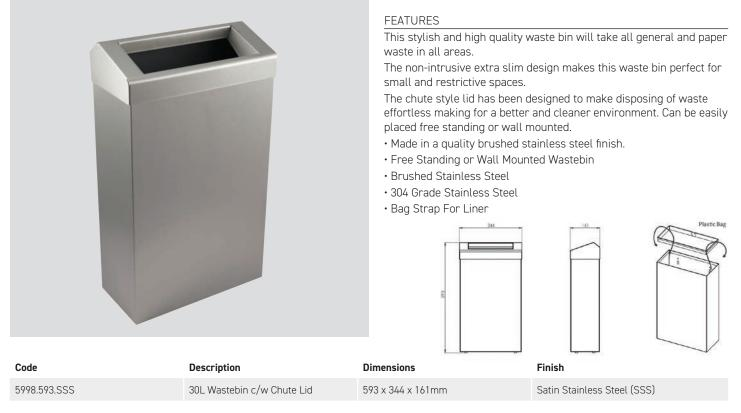
FEATURES

- Complies with Part M of the Building Regulations
- Lift and lock folding mechanism
- Non-corrosive stainless steel construction
- Toilet roll holder (optional)
- Suitable for wet areas
- Doc M Compliant
- Max rated load 135kg
- Concealed fixings



Code	Description	Finish
5950.800.SSS	800mm Hinged Support Rail	Satin Stainless Steel (SSS)
5950.800.PSS	800mm Hinged Support Rail	Polished Stainless Steel (PSS)
5950.800.WH	800mm Hinged Support Rail	White (WH)

30L Wastebin c/w Chute Lid



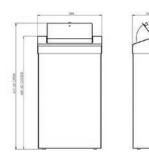
30L Sanitary Wastebin



FEATURES

This stylish and high quality sanitary waste bin has non-intrusive extra slim design. The bins dimensions make this sanitary waste bin perfect for small and restrictive spaces. The vanity chute style lid has been designed to hide discarded waste and to make disposing waste effortless. This unit can be easily placed free standing or wall mounted for extra security.

- Made in a quality brushed stainless steel finish.
- Free Standing or Wall Mounted Wastebin
- Brushed Stainless Steel
- 304 Grade Stainless Steel
- Bag Strap For Liner





Code	Description	Dimensions	Finish
5999.671.SSS	30L Sanitary Wastebin	671 x 344 x 167mm	Satin Stainless Steel (SSS)

30L Wastebin c/w Flap Lid



FEATURES

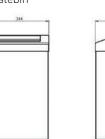
This stylish and high quality waste bin will take all general and paper waste in all commercial areas.

The non-intrusive extra slim design makes this waste bin perfect for small and restrictive spaces.

Equipped with a flap bin lid to make the overall finish look slick and neat whilst helping to stop any odours and viewing any waste. After each use of the bin the counter balance flap returns to it's closed position.

The lid is easily removed to make disposing of waste effortless and making for a better, cleaner environment. Can be easily placed free standing or wall mounted for extra security.

- Made in a quality brushed stainless steel finish.
- Free Standing or Wall Mounted Wastebin
- Counter balanced flap bin lid
- Brushed Stainless Steel
- 304 Grade Stainless
- Steel • Internal bag strap for liner • Ideal for commercial
- Ideal for commercial kitchens and washrooms





Code	Description	Dimensions	Finish
5998A.593.SSS	30L Wastebin c/w Flap Lid	593 x 344 x 161mm	Satin Stainless Steel (SSS)

50L Wastebin c/w Chute Lid

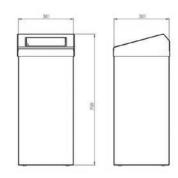


FEATURES

This stylish and high quality waste bin will take all general and paper waste in all high traffic and commercial areas.

The chute style lid has been designed to make disposing waste effortless, increasing a better and cleaner environment. The unit can either be free standing or wall mountable for extra security.

- Made in a quality brushed stainless steel finish.
- Free Standing or Wall Mounted Wastebin
- 304 Grade Stainless Steel
- Bag Strap For Liner



Code	Description	Dimensions	Finish
5998.700.SSS	50L Wastebin c/w Chute Lid	700 x 310 x 308mm	Satin Stainless Steel (SSS)

50L Wastebin c/w Flap Lid



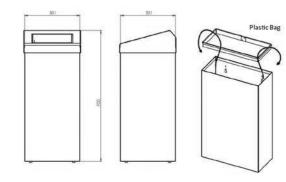
FEATURES

This stylish and high quality waste bin will take all general and paper waste in all high traffic and commercial areas.

Equipped with a flap bin lid to make the overall finish look slick and neat whilst helping to stop any odours and viewing any waste. After each use of the bin the counter balance flap returns to it's closed position.

The lid is easily removed to make disposing of waste effortless and making for a better, cleaner environment. Can be easily placed free standing or wall mountable for extra security.

- Free Standing or Wall Mounted Wastebin
- Counter balanced flap bin lid
- Brushed Stainless Steel
- 304 Grade Stainless Steel
- Internal bag strap for liner
- Ideal for commercial kitchens and washrooms




Code	Description	Dimensions	Finish
5998A.700.SSS	50L Wastebin c/w Flap Lid	700 x 310 x 308mm	Satin Stainless Steel (SSS)

Designer Coat Hook

Code	Description	Finish
D271.14.S316	Designer Coat Hook	Satin Stainless Steel (S316)
D271.14.WH	Designer Coat Hook	White (WH)
D271.14.BLK	Designer Coat Hook	Black (BLK)
D271.14.P316	Designer Coat Hook	Polished Stainless Steel (P316)

Stainless Steel Robe Hook



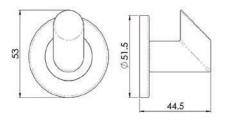
ooue	
D279.S316	
D279.P316	
D279.BLK	
D279.SPVD	

Description
Stainless Steel Robe Hook
Stainless Steel Robe Hook
Stainless Steel Robe Hook

Stainless Steel Robe Hook

FEATURES

A petite angled face robe hook on a concealed fix rose. A contemporary modern range of stylish bathroom fittings in Grade 316 Stainless Steel . Each component comes with fixing screws, wallplugs and concealed fixing plate.



Finish

Satin Stainless Steel (S316)
Polished Stainless Steel (P316)
Matt Black (BLK)
Satin Brass (SPVD)

datim.co.uk

Did you know? - DATIM also supply

- Architectural Ironmongery / Door Hardware
- Fire Door Seals, mastic and foam
- · Kick plates and chequer plate wall protection (in-house manufacturing)
- Access Control

Speak with our team for further product information

DATIM

01246 572277 | ironmongery@datim.co.uk

DATIM Limited Foxwood Industrial Park, Foxwood Road, Chesterfield, S41 9RN

datim.co.uk